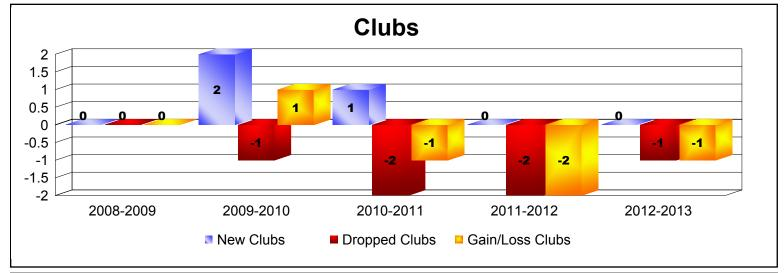
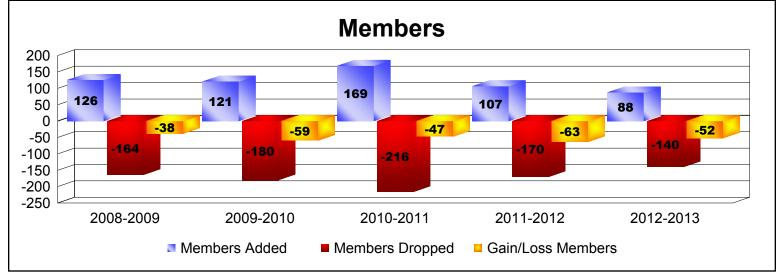
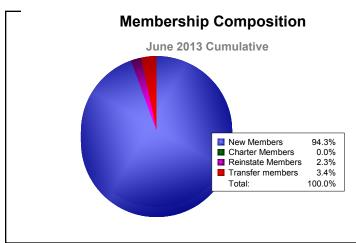
District 34 B

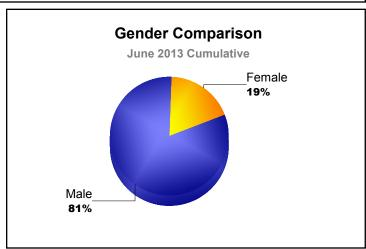
As of June 2013 Cumulative

Year	New Clubs	Dropped Clubs	Gain/ Loss Clubs	New Members	Charter Members	Reinstate Members	Transfer Members	Total Member Added	Total Members Dropped	Gain/ Loss Members
2008-2009	0	0	0	103	0	13	10	126	-164	-38
2009-2010	2	-1	1	70	48	2	1	121	-180	-59
2010-2011	1	-2	-1	125	27	10	7	169	-216	-47
2011-2012	0	-2	-2	74	0	2	31	107	-170	-63
2012-2013	0	-1	-1	83	0	2	3	88	-140	-52
Average	1	-1	-1	91	15	6	10	122	-174	-52









MBR0065 Page 1 of 1 9/12/2013 11:20:13AM